

Test report no.: <u>220.322.7</u>

The influence of the test product on the key organisms of the respective body region was examined.

Information about the tested product:

Manufacturer:

Börlind GmbH

Lindenstraße 15

75365 Calw

Germany

Name of the product:

Natuwear Foundation P2766

Product class:

- Face / Eyes
 MyMicrobiome Standard 18.10
- Lips
 - MyMicrobiome Standard 18.10
- Body / Neck / Chest / Hands
 MvMicrobiome Standard 18.10
- Back
 - MyMicrobiome Standard 18.10
- O Bottom / Thighs
 - MyMicrobiome Standard 18.10
- Auxiliary vault
 - MyMicrobiome Standard 18.10

Scalp

MyMicrobiome Standard 19.10

Infant skin

MyMicrobiome Standard 20.10

Vaginal tract

MyMicrobiome Standard 21.10

O Feet

MyMicrobiome Standard 22.10

Mouth

MyMicrobiome Standard 23.10

Nasal mucosa

MyMicrobiome Standard 24.10

Sample receipt: 06. December 2021

Test period: 16 - 22 March 2022

Test result: 1.7

Approved yes/no: yes; 30 March 2022





Test report no.: <u>220.322.7</u>

Test description

The MyMicrobiome Standard evaluates cosmetic and personal care products, that encounter the skin or mucous membrane, in terms of their influence on the microbiome located at a specific body site.

An intact skin microbiome has a fundamental influence on skin health. Products which are to be skin-friendly must also be Microbiome-friendly in order not to unbalance the skin of the user.

The MyMicrobiome Standard evaluates the influence of cosmetic and personal care products on the microbial key players of a specific skin or mucous membrane area. The human microbiome is very individual from person to person.

Each area, however, harbors a characteristic composition of bacteria, viruses and fungi. The test examines the products influence on the key organisms typical for each skin area and thus offers a standardized procedure.

Various aspects are examined:

The microbial quality of the product.

The influence of the product on the natural, healthy skin balance.

The skin-commensal bacterium *Staphylococcus epidermidis* keeps the skin with antimicrobial peptides (so-called bacteriocins) and pH adjustments healthy and keeps skin-harmful germs such as *Staphylococcus aureus* in check. The product should not disturb this balance between skin-friendly and skin-harmful bacteria. This sensitive balance is investigated in conjunction with the product.

The influence of the product on the bacterial diversity of the specific body region.

Each body region is colonized by a certain microbial composition. For a healthy skin it is particularly important to maintain this biodiversity. The influence of the product on the respective microbial mixture is examined in the test. The aim is to find as many key organisms as possible after contact with the product.

The influence of the product on the growth behavior of the microbes of the specific body region.

In addition to the diversity of the specific microbiome, the growth or number of different key organisms should not be influenced by the product. This is investigated in a skin-product contact model. The key organisms are brought into direct and indirect contact with the product and their growth is observed.





Test report no.: <u>220.322.7</u>

Results

The microbial quality of the product.

The prerequisite for the test for microbial friendliness is the microbiological quality of the product. The following table contains the limit values that must be observed.

Types of organisms	Limit values		
	Products specially designed for children under 3 years, eye area or mucous-skins	Other products	
Total counts mesophilic, aerobic microorganisms (bacteria, yeasts, molds, (TAMC and TYMC))	\leq 1 x 10 ² cfu/g or ml ^a	≤ 1 x 10³ cfu/g or ml ^b	
Escherichia coli	Not detectable in 1g or 1 ml	Not detectable in 1g or 1 ml	
Pseudomonas aeruginosa	Not detectable in 1g or 1 ml	Not detectable in 1g or 1 ml	
Staphylococcus aureus	Not detectable in 1g or 1 ml	Not detectable in 1g or 1 ml	
Candida albicans	Not detectable in 1g or 1 ml	Not detectable in 1g or 1 ml	
a >200 cfu/g or ml, b >2000 cfu/g or ml			

Results Microbiological quality:

Determination of TAMC, TYMC, absence of E. coli, P. aeruginosa and S. aureus.

Parameter	Sample no.: 220.322.7
TAMC [cfu/0,1 ml]	< 1,0E+01
TYMC (incl. Candida albicans) [in 0,1 ml]	negative
Escherichia coli [in 0,1 ml]	negative
Pseudomonas aeruginosa [in 0,1 ml]	negative
Staphylococcus aureus [in 0,1 ml]	negative

The microbiological quality of the product according to DIN EN ISO 17516 is fulfilled.





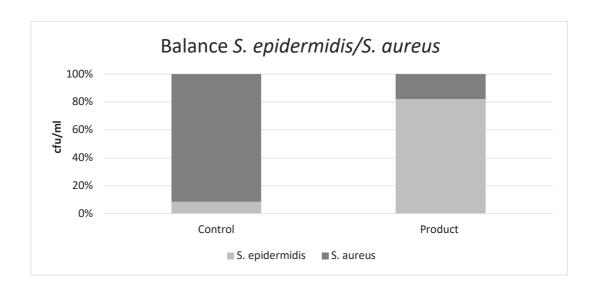
Test report no.: <u>220.322.7</u>

Results

The influence of the product on the natural, healthy skin balance.

A co-culture of S. epidermidis and S. aureus is incubated with the product. The ratio of the two microbes to each other is determined.

Determination of the bacterial count at time t = 4 h.



	cfu/ml		Ratio Product/	Cuada
	S. epidermidis	S. aureus	Control	Grade
Control	3.0E+02	3.2E+03	48.4	1.0
Product	1.8E+03	4.0E+02		



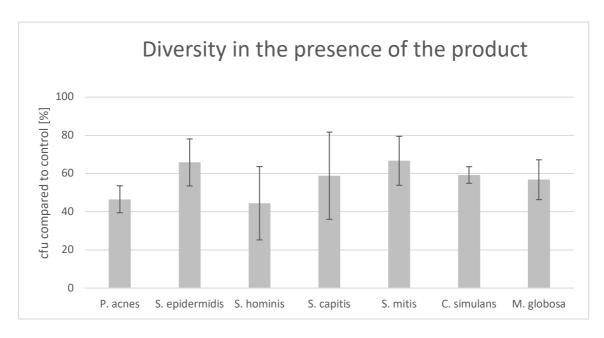


Test report no.: <u>220.322.7</u>

Results - SEBACEOUS SKIN -

The influence of the product on the microbial diversity of the specific body region.

A co-culture of key organisms of the specific body region is incubated with the product for 4 h. The ratio of the bacteria compared to the control (PBS) is determined.



Vov. Microbo	t=	4h	Dating
Key-Microbe	cfu/ml		Rating
P. acnes	Control	5.7E+03	3
	Product	2.7E+03	3
C onidormidic	Control	1.1E+03	2
S. epidermidis	Product	7.2E+02	2
S. hominis	Control	1,1E+03	3
S. HOITHINS	Product	4.9E+02	3
S. capitis	Control	1.5E+03	3
	Product	9.0E+02	3
S. mitis	Control	2.6E+02	2
	Product	1.7E+02	2
C. simulans	Control	1.0E+03	3
	Product	6.1E+02	3
M. globosa	Control	4.5E+03	- 2
	Product	2.6E+03	2
C	verall rating:		2.6



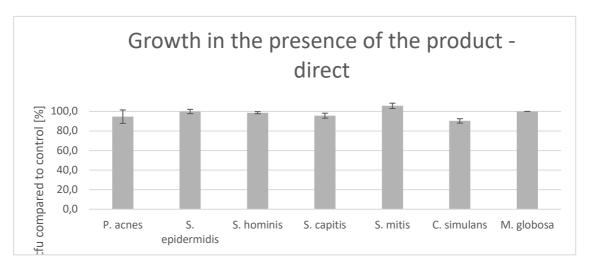


Test report no.: <u>220.322.7</u>

Results - SEBACEOUS SKIN -

The influence of the product on the growth behavior of the microbes of the specific body region - directly.

The influence of the product on the growth of each individual microbe of the key organisms of the specific body region is investigated and put in relation to the control (PBS). Product contact with the microorganisms is directly.



Key-Microbe	cfu /Plate		Rating
P. acnes	Control	200.3	4
	Product	189.7	1
C onidormidic	Control	524.7	1
S. epidermidis	Product	524.3	1
S. hominis	Control	1312.7	1
3. Hominis	Product	1296.3	1
C ampitia	Control	485.3	1
S. capitis	Product	464.3	1
S. mitis	Control	105.3	1
J. IIIIGS	Product	111.3	1
C. simulans	Control	1206.7	2
	Product	1089.7	
M. globosa	Control	1.0	1
	Product	1.0	1
C	verall rating:		1.1



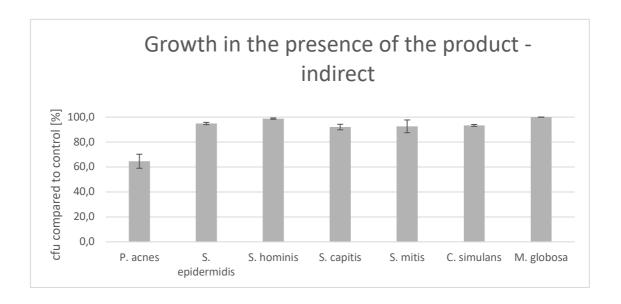


Test report no.: <u>220.322.7</u>

Results - SEBACEOUS SKIN -

The influence of the product on the growth behavior of the microbes of the specific body region - indirectly.

The influence of the product on the growth of each individual microbe of the key organisms of the specific body region is investigated and put in relation to the control (PBS). The product contact to the microorganisms is indirect.



Key-Microbe	cfu /Plate		Rating
P. acnes	Control	321.3	3
	Product	207.7	3
C omidowanidia	Control	464.0	2
S. epidermidis	Product	440.3	2
C haminia	Control	1199.0	1
S. hominis	Product	1184.7	1
Complete	Control	251.7	2
S. capitis	Product	231.7	
S. mitis	Control	108.3	1
	Product	100.3	1
C. simulans	Control	674.0	1
	Product	629.3	
M. globosa	Control	1.0	1
	Product	1.0	1
Overall rating:		1.6	





Test report no.: <u>220.322.7</u>

Results

The results are evaluated with grades from 1 (one) to 3 (three). If the product shows no or positive influence to the above-mentioned aspects, a grade of 1 is awarded respectively.

If only a very weak negative influence can be detected in the tests, the grade 2 is awarded and in case of a clearly negative influence, the product receives the grade 3.

The product has passed up to grade 2.0.

Here the grade means

1.0 - 2.0 = Microbiome-friendly; 2.1 - 3.0 = Microbiome-damaging.

Test	Grade
Balance of the skin microbiome	1.0
Diversity of the corresponding skin microbiome (x2)	2.6
Skin-product contact direct (x2)	1.1
Skin-product contact indirect	1.6
Overall grade	1.7

With an overall grade of 1.7the seal "Microbiome-friendly" is awarded according to MyMicrobiome Standard 18.10.

Place, Date: Balzers, 30 March 2022

Responsible person: Dr. Kristin Neumann

Signature:

